

SUMMER FUN 7TH

FRPC



WITH A GUN-2015



June 18-21, 2015

Twelve Stages - 191 Rounds

6 Short, 4 Medium, 2 Long Courses

IPSC Level III

STAGE 1 - Can I see it Please

RULES: IPSC Rules, January 2015 Edition

COURSE DESIGNER: Mark Graham

START POSITION: Standing in Area A. Both hands covering your eyes. Firearm loaded and Holstered

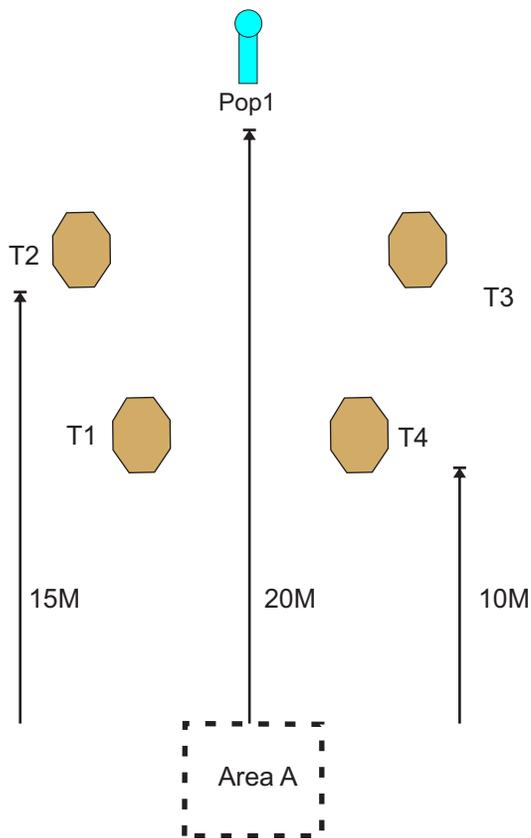
STAGE PROCEDURE

On start signal, engage T1 - T4 & Popper 1 when they become visible while staying inside area A.

SCORING

SCORING: 9 rounds, 45 points

TARGETS: 4 IPSC Targets & 1 IPSC Popper



SETUP NOTES: Shepherd Range Left Side

RO NOTES:

----- <= Fault Line
 < No Shoot < Hard Cover

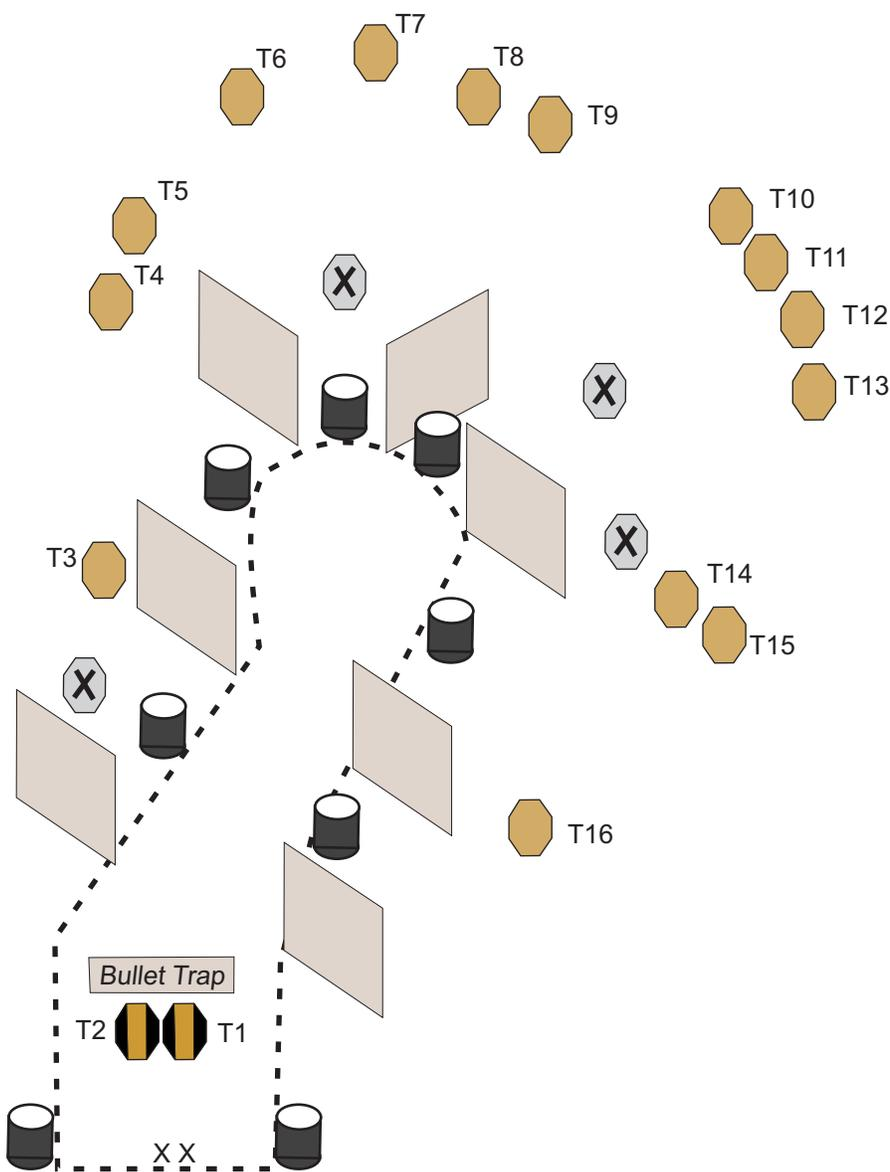
START POSITION: Standing in area A. Heels on X's. Arms resting at sides. Firearm unloaded in holster. All ammunition to be used will be placed on barrels.

STAGE PROCEDURE

On start signal, from Area A, engage targets T1-T16 as they become visible.

SCORING

SCORING: 32 rounds, 160 points.
TARGETS: 16 IPSC Targets & 4 IPSC No shoot Targets



SETUP NOTES: Shepherd Range Right Side

RO NOTES:

----- <= Fault Line
 X < No Shoot  < Hard Cover

RULES: IPSC Rules, January 2015 Edition

COURSE DESIGNER: Mark Graham

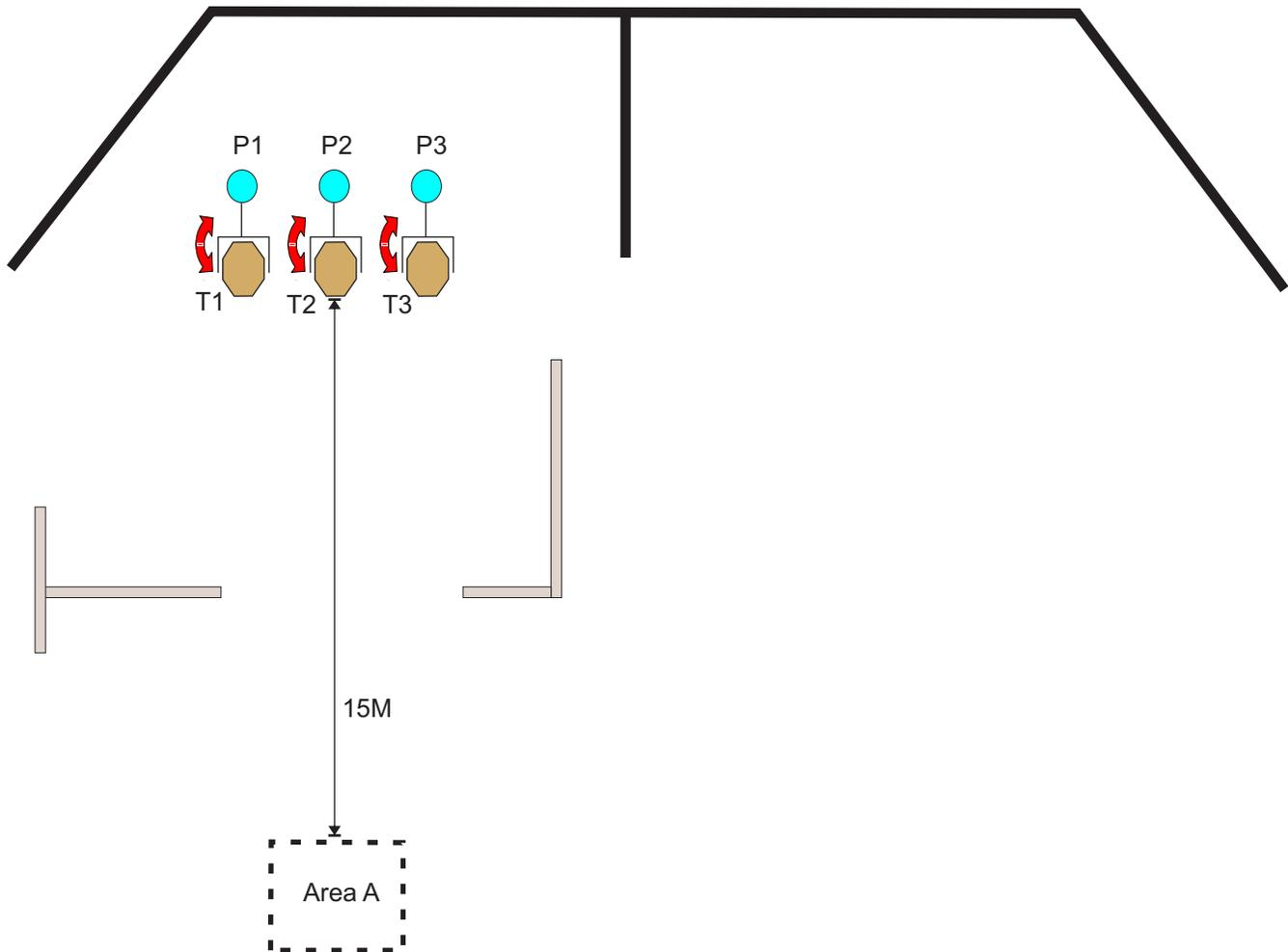
START POSITION: Facing up range area A. Hands above shoulders. Firearm is loaded in holster.

STAGE PROCEDURE

On Start signal, engage T1 - T3 and P1- P3 as they come visible. Plates P1-P3 must fall to present T1 - T3.

SCORING

SCORING: 9 rounds, 45 points
TARGETS: 3 IPSC Targets, 3 IPSC Steel Plates



SETUP NOTES: Bunker

RO NOTES:

----- <= Fault Line

 < No Shoot

 < Hard Cover

RULES: IPSC Rules, January 2015 Edition

COURSE DESIGNER: Mark Graham

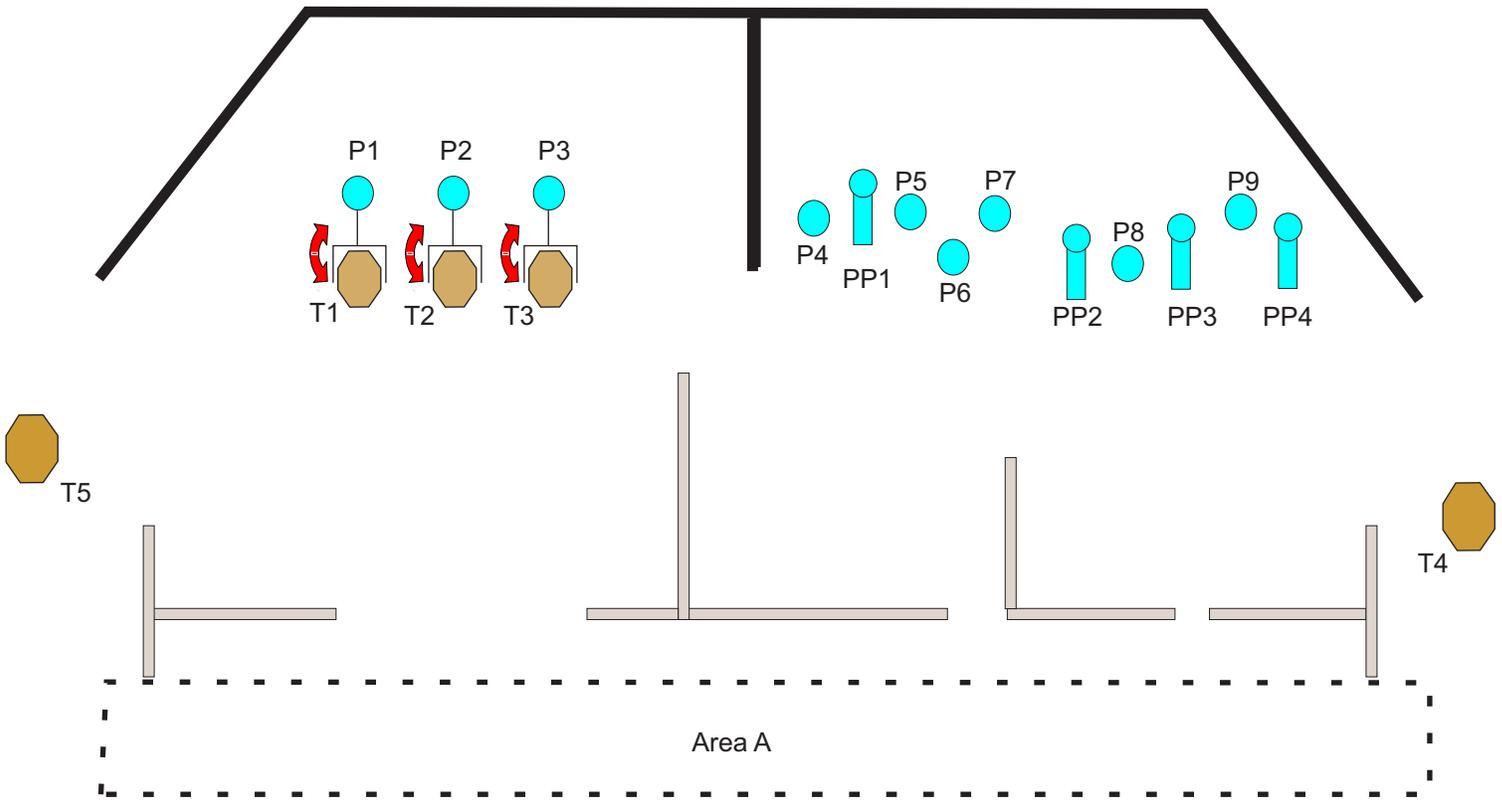
START POSITION: Standing anywhere in Area A. Arms resting at sides. Firearm loaded in holster.

STAGE PROCEDURE

On Start signal, engage T1 - T5, Popper2 1-4 and P1- P9 as they come visible. Plates P1-P3 must fall to present T1 - T3.

SCORING

SCORING: 23 rounds, 115 points
TARGETS: 5 IPSC Targets, 9 IPSC Steel Plates, 4 IPSC Poppers



SETUP NOTES: Bunker

RO NOTES:

----- => Fault Line

 < No Shoot

 < Hard Cover

RULES: IPSC Rules, January 2015 Edition

COURSE DESIGNER: Henri Cardinal

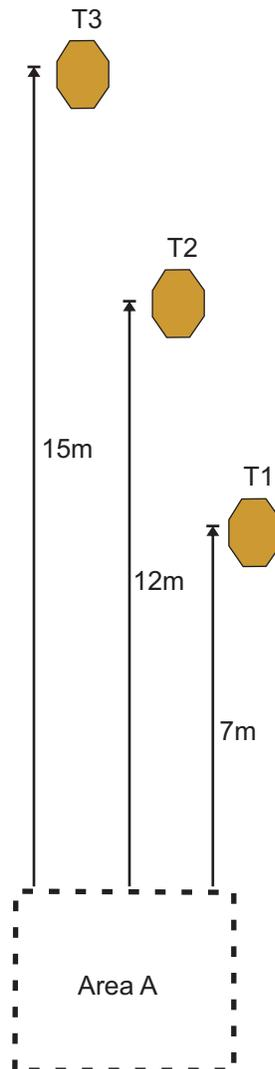
START POSITION: Standing area A, Hands above your shoulders. Firearm loaded in holster.

STAGE PROCEDURE

On the start signal, engage targets T1- T 3 with a minimum of 3 rounds each using strong hand only

SCORING

SCORING: 9 rounds, 45 points
TARGETS: 3 IPSC Targets



SETUP NOTES: A3 Range

RO NOTES:

----- <= Fault Line
 < No Shoot  < Hard Cover

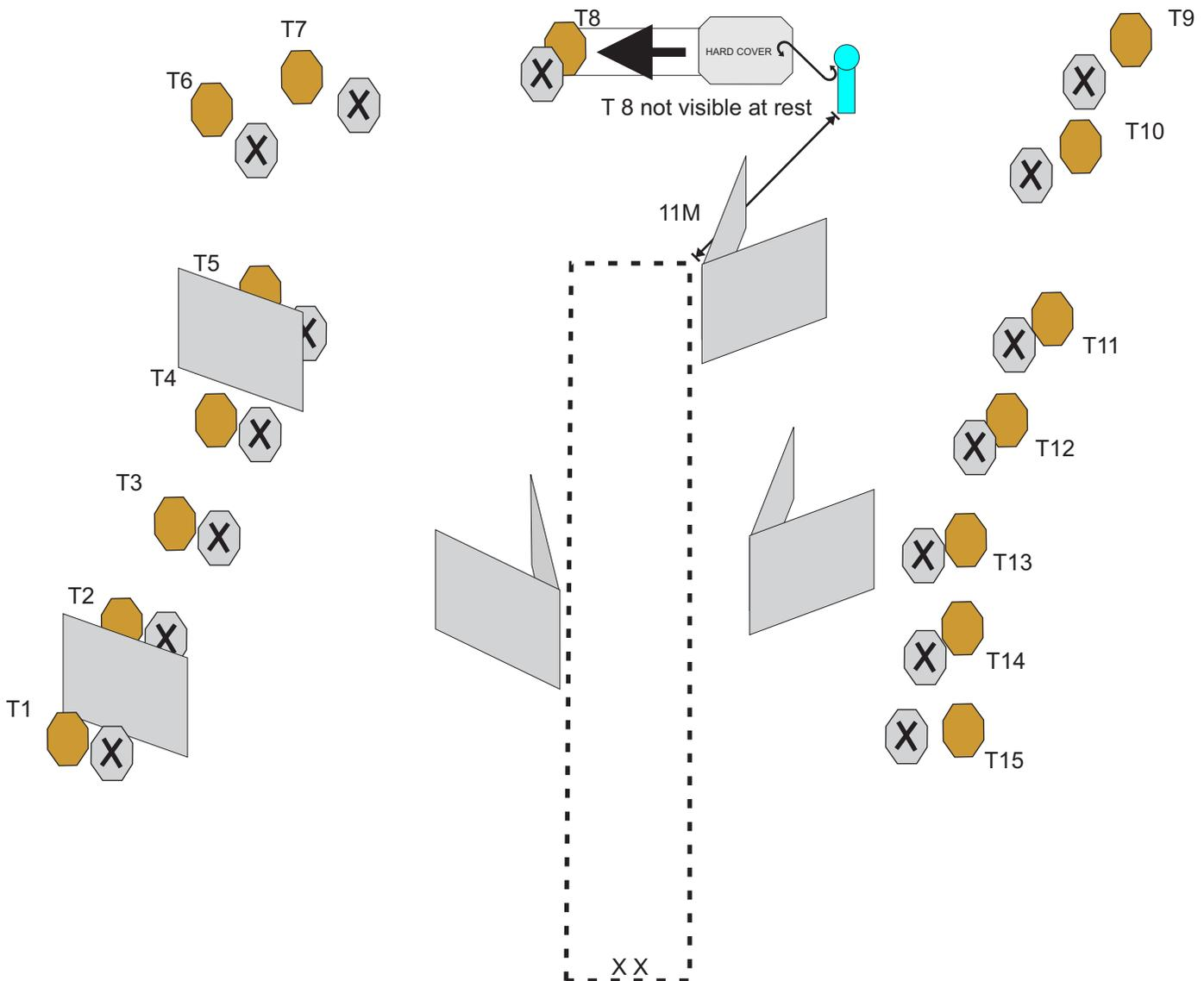
START POSITION: Standing in Area A with Heels on X's. Hands above your head. Firearm loaded and holstered.

STAGE PROCEDURE

On start signal, engage target T1-T15 and popper as they come visible. Moving target (T8) is hidden prior to activation but will remain partially visible at the end of the travel

SCORING

SCORING: 31 rounds, 155 points
TARGETS: 15 IPSC Targets, 15 IPSC No Shoot Targets & 1 IPSC Popper



SETUP NOTES: A3 Range - Set up targets as not to break 90 and maintain 45 side berm impact.

RO NOTES:

----- <= Fault Line

< No Shoot

< Hard Cover

RULES: IPSC Rules, January 2015 Edition

COURSE DESIGNER: Mark Graham

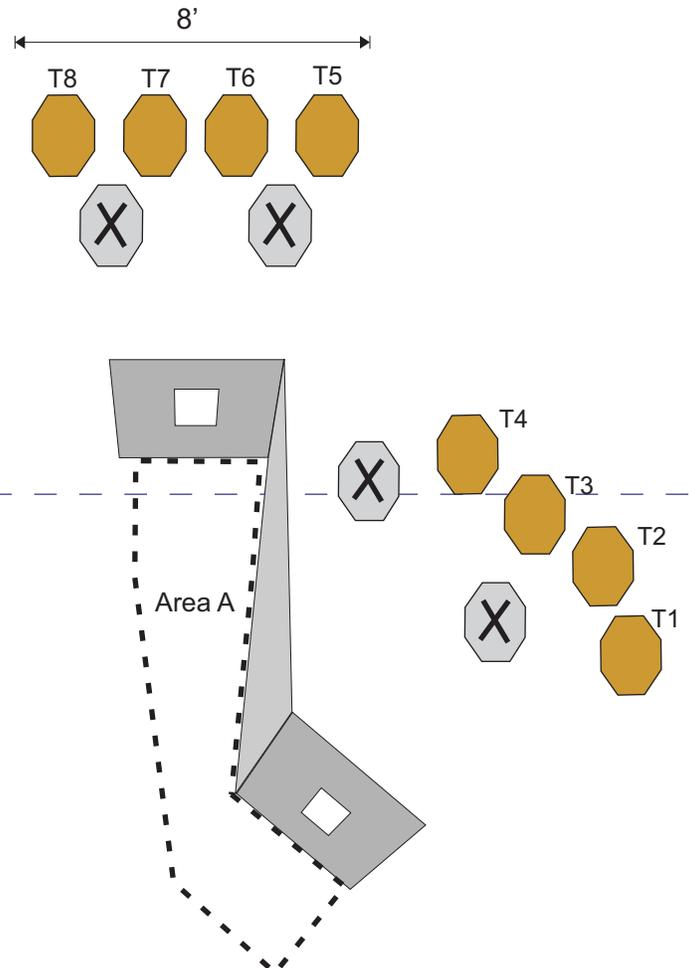
START POSITION: Standing in Area A Firearm loaded and holstered. Arms resting at sides.

STAGE PROCEDURE

On start signal, engage targets T1-T4 freestyle then engage targets T5-T8 Strong Hand Only.

SCORING

SCORING: 16 rounds, 80 points
TARGETS: 8 MINI IPSC Targets & 4 MINI IPSC No Shoot Targets



SETUP NOTES: B Range Right Side
Brick Walls & Windows

RO NOTES:

----- <= Fault Line
 < No Shoot  < Hard Cover

RULES: IPSC Rules, January 2015 Edition

COURSE DESIGNER: Mark Graham

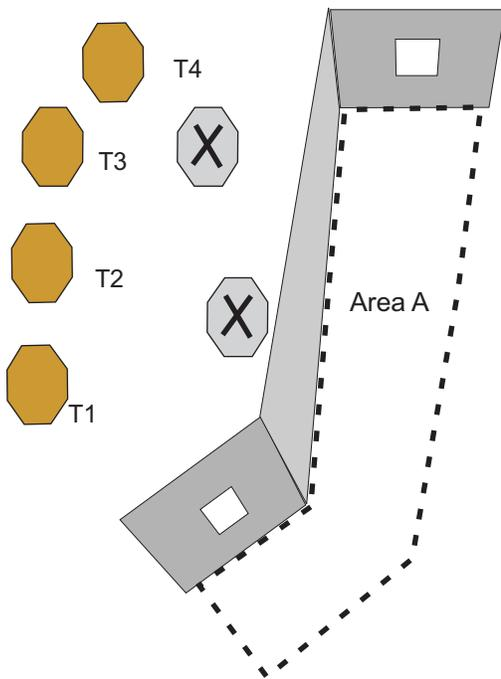
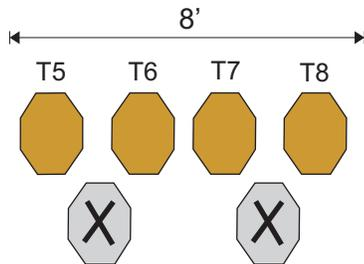
START POSITION: Standing in Area A, Arms resting at sides. Firearm unloaded and holstered.

STAGE PROCEDURE

On start signal, engage targets T1-T8 as they come visible.

SCORING

SCORING: 16 rounds, 80 points
TARGETS: 8 IPSC Targets &
4 IPSC No Shoot Targets



SETUP NOTES: B Range Left side
Brick walls & windows

RO NOTES:

----- <= Fault Line
 < No Shoot  < Hard Cover

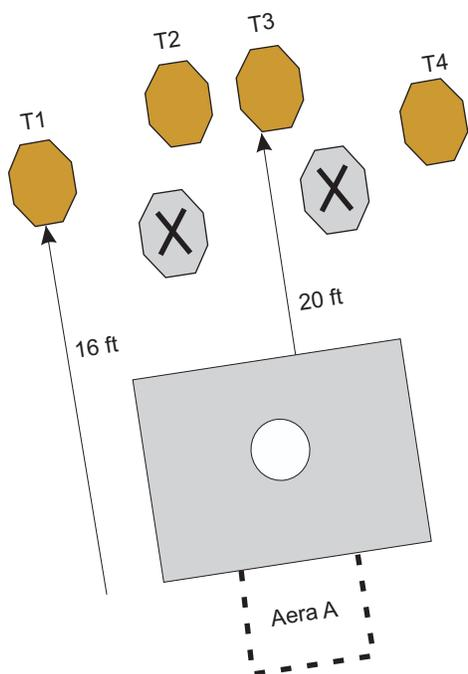
START POSITION: Facing down range inside Area A. Arms resting at sides. Firearm loaded in holster

STAGE PROCEDURE

On start signal, engage targets T1-T4 as they become visible through the port.

SCORING

SCORING: 8 rounds, 40 points
TARGETS: 4 MINI IPSC Targets &
2 MINI IPSC No Shoot Targets



SETUP NOTES:

C Range Left side angled into the berm

RO NOTES:

----- <= Fault Line

 < No Shoot

 < Hard Cover

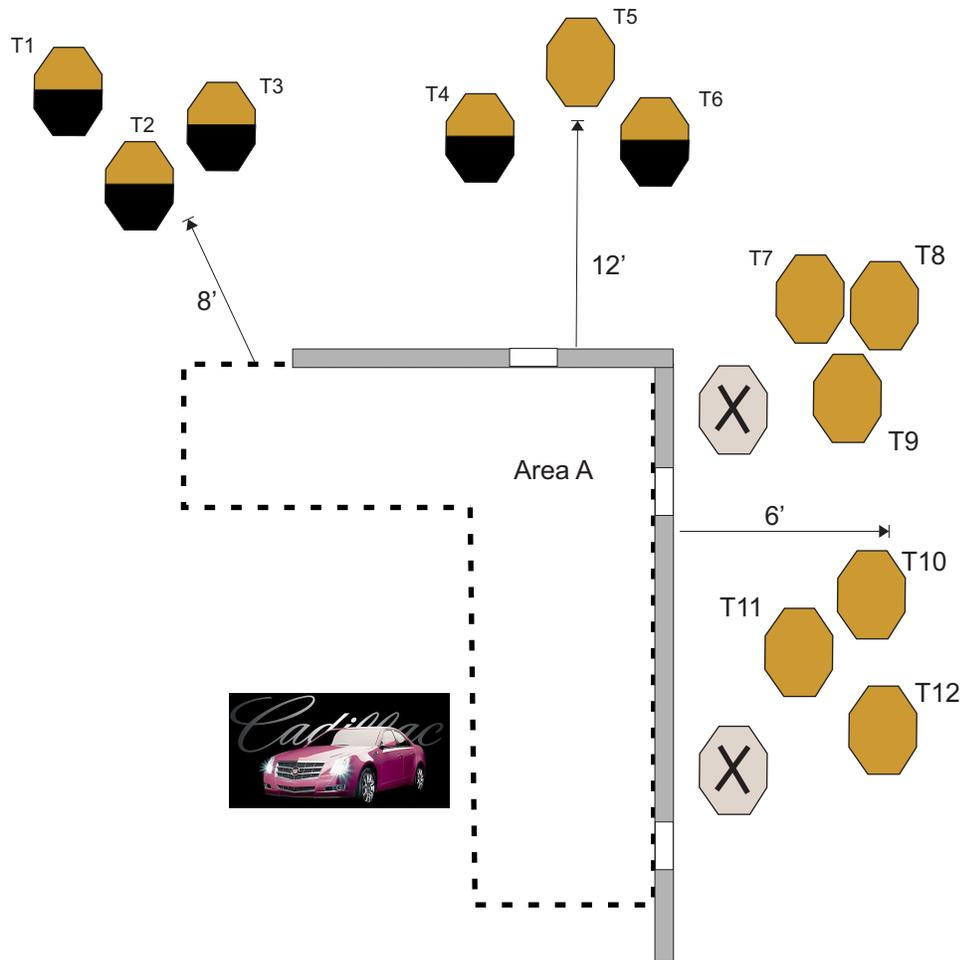
START POSITION: Starting any where inside Area A. Elbows above head. Firearm is loaded and holstered.

STAGE PROCEDURE

On start signal, engage targets T1 - T12 as they come visible.

SCORING

SCORING: 24 rounds, 120 points
TARGETS: 12 IPSC Targets &
2 IPSC No shoot Targets



SETUP NOTES:

C Range - Right Side

RO NOTES:

----- <= Fault Line
 < No Shoot  < Hard Cover

RULES: IPSC Rules, January 2015 Edition

COURSE DESIGNER: Mark Graham

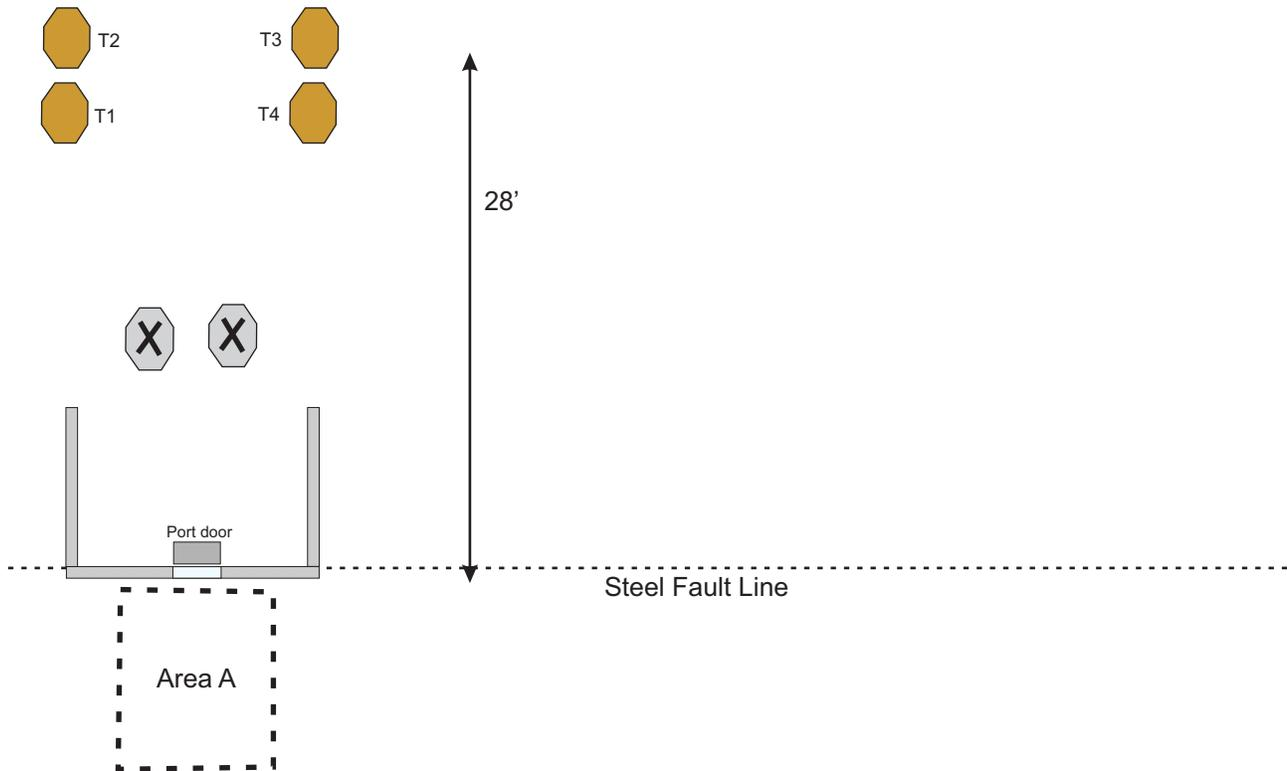
START POSITION: Facing down range inside Area A. Arms extended to the side above your shoulders. Firearm is loaded and holstered.

STAGE PROCEDURE

On start signal, from Area A, engage targets T1-T4 as they become visible.

SCORING

SCORING: 8 rounds, 40 points
TARGETS: 4 IPSC Targets & 2 IPSC No-Shoot Targets



SETUP NOTES:

indoor - Shoot Both stage together

RO NOTES:

----- <= Fault Line
 < No Shoot  < Hard Cover

RULES: IPSC Rules, January 2015 Edition

COURSE DESIGNER: Mark Graham

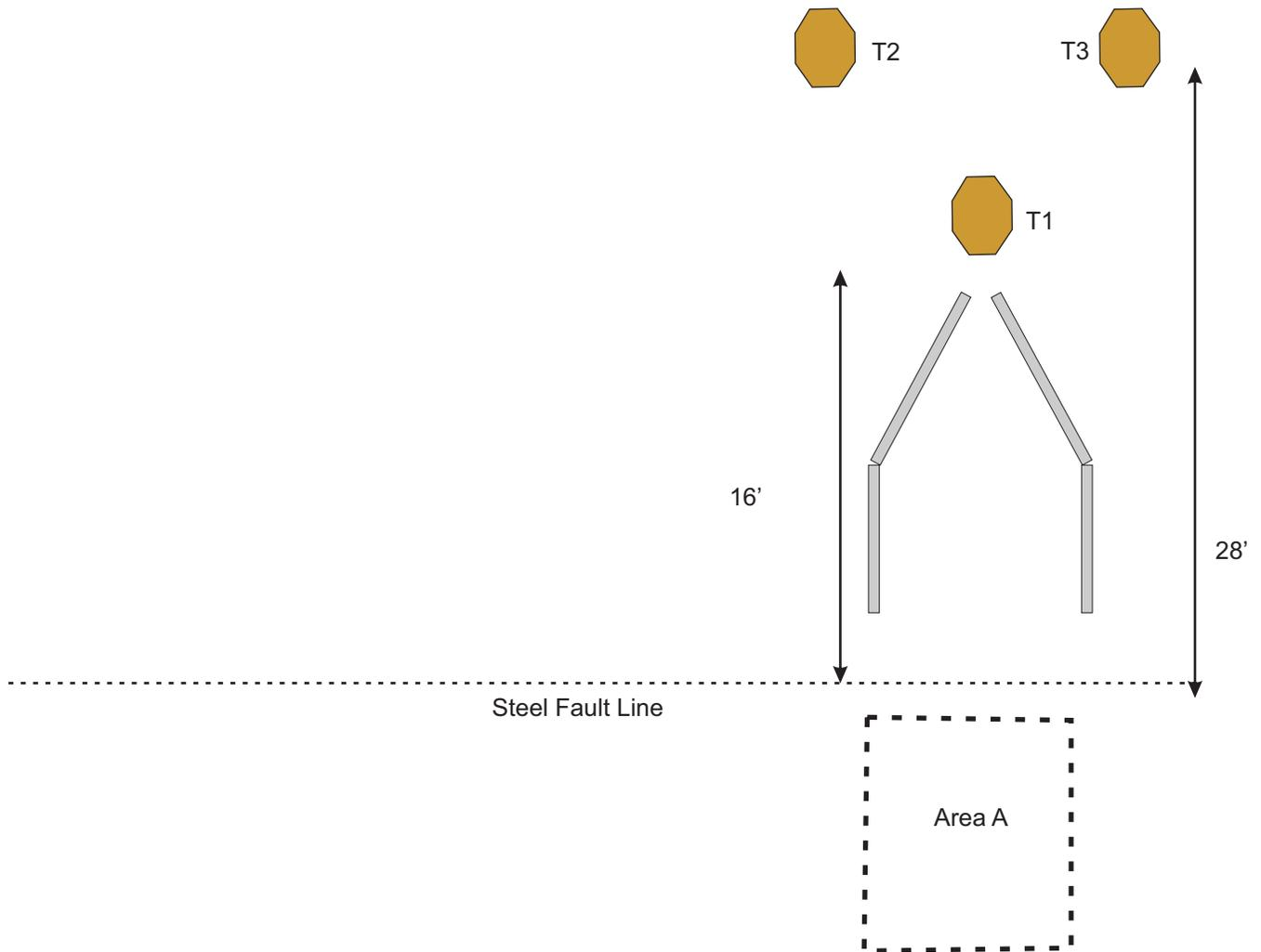
START POSITION: Facing down range in Area A. Both hands on knees.
Firearm is loaded and holstered.

STAGE PROCEDURE

On Start signal, engage T1- T3 staying within Area A.

SCORING

SCORING: 6 rounds, 30 points
TARGETS: 3 IPSC Targets



SETUP NOTES:

indoor - Shoot Both stage together

RO NOTES:



< No Shoot

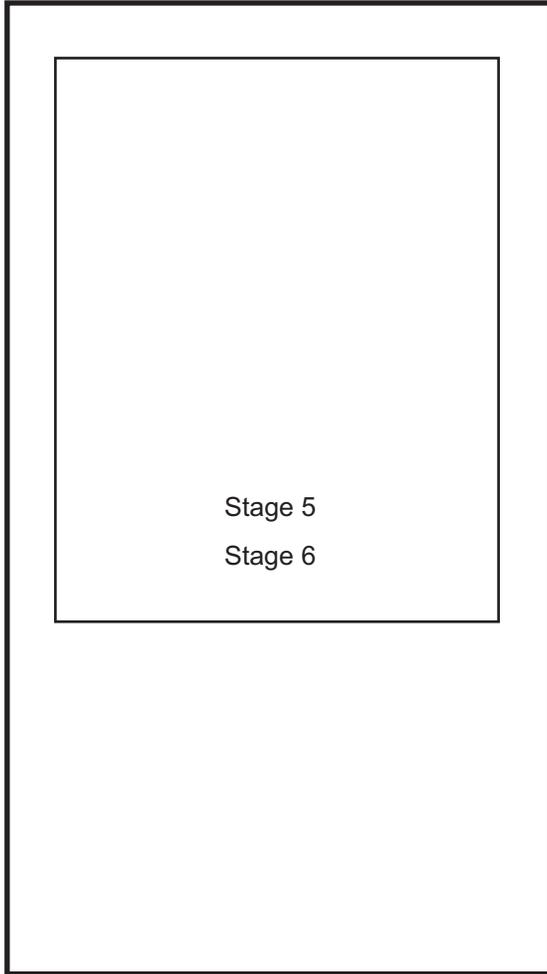
- - - - - <= Fault Line



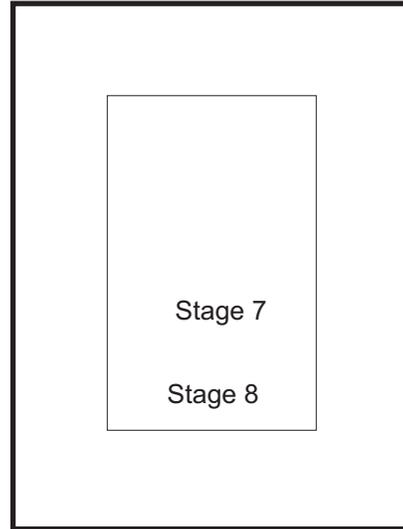
< Hard Cover

RANGE CONFIGURATION

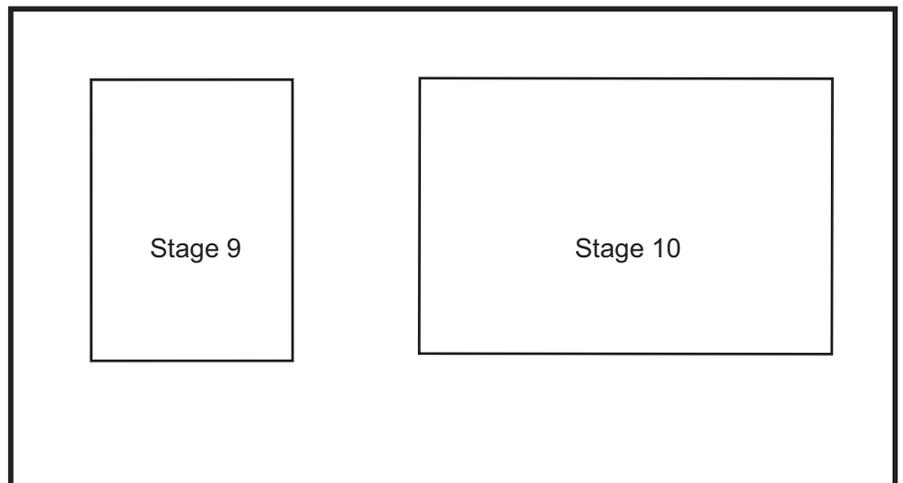
Range A3



Range B

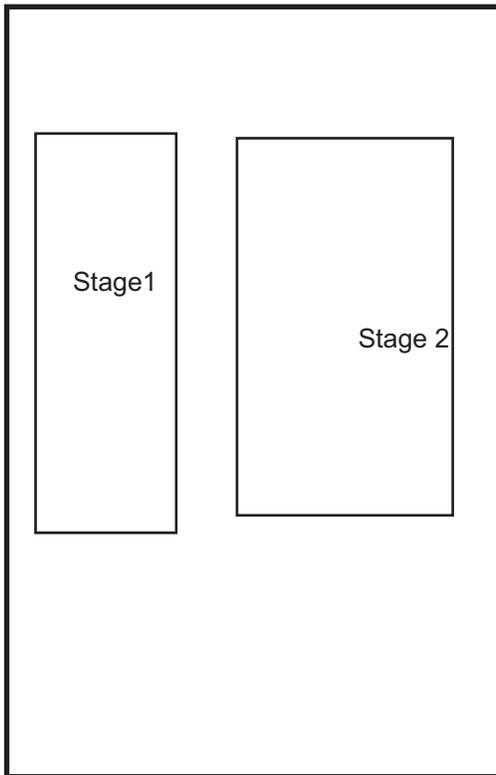


Range C

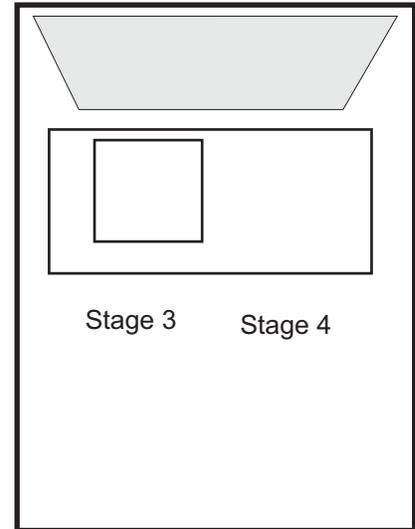


RANGE CONFIGURATION

Shepard Range

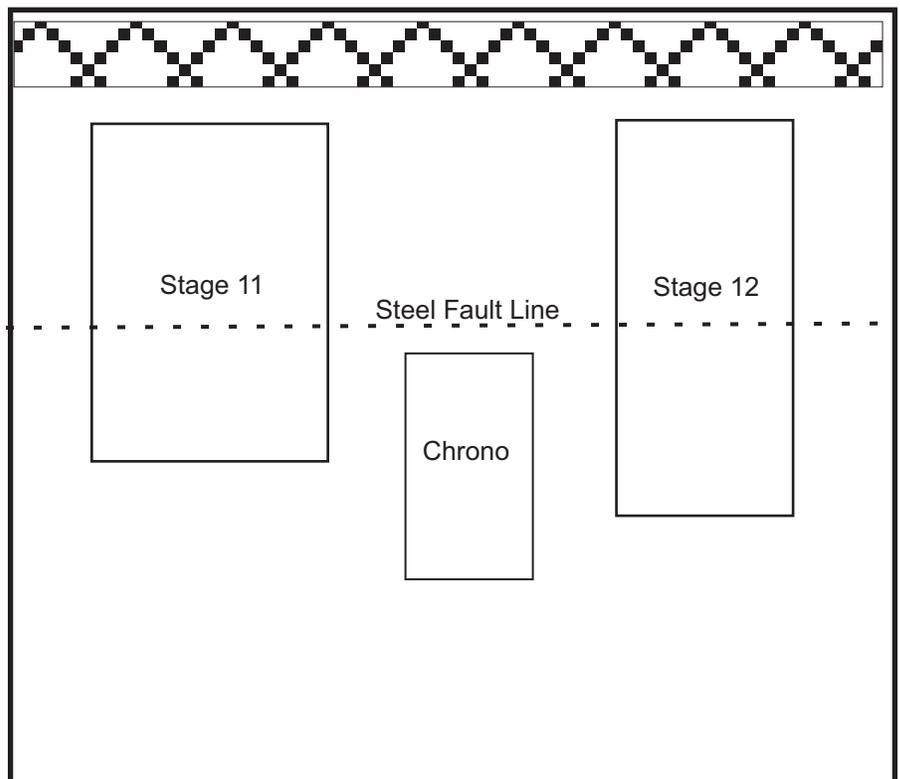


Bunker




Indoor

- Stage 1- 9 Short
- Stage 2- 32 Long
- Stage 3- 9 Short
- Stage 4- 23 Medium
- Stage 5- 9 Short
- Stage 6- 31 Long
- Stage 7- 16 Medium
- Stage 8- 16 Medium
- Stage 9- 8 Short
- Stage 10- 24 Medium
- Stage 11- 8 Short
- Stage 12- 6 Short




TARGET CONFIGURATION PAINTING




x 8

Stage 2



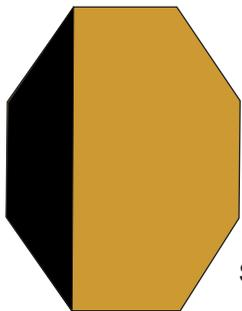
x 0

Stage:




x 40

Stage: 5




x 0

Stage:




x 0

Stage:




Mini
x 0

Stage:




x 0

Stage:



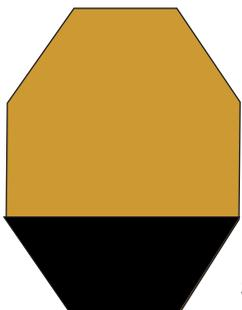
x 0

Stage:




Mini
x 0

Stage:



x 0

Stage:



x 0

Stage:



Mini
x 0

Stage:

NO VIDEO RECORDING

**NO HOLSTERED GUNS
IN THE VENDOR AREA**

SUMMER FUN 7TH

FRPC



WITH A GUN-2015